

#### United Healthcare

# Our Digital Experience may help employees navigate their entire health care journey




A virtual front door streamlines access to personalized UnitedHealthcare resources.



**Data-driven insights** help guide the way to actionable, memberspecific recommendations and support.



**Transparency** designed to build trust and enhance the overall experience.

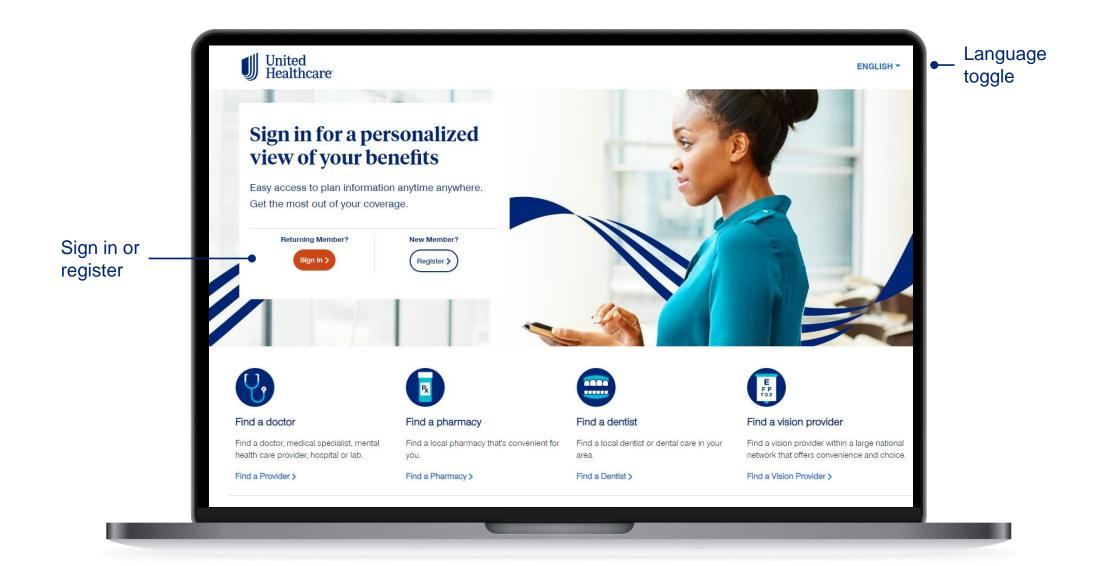


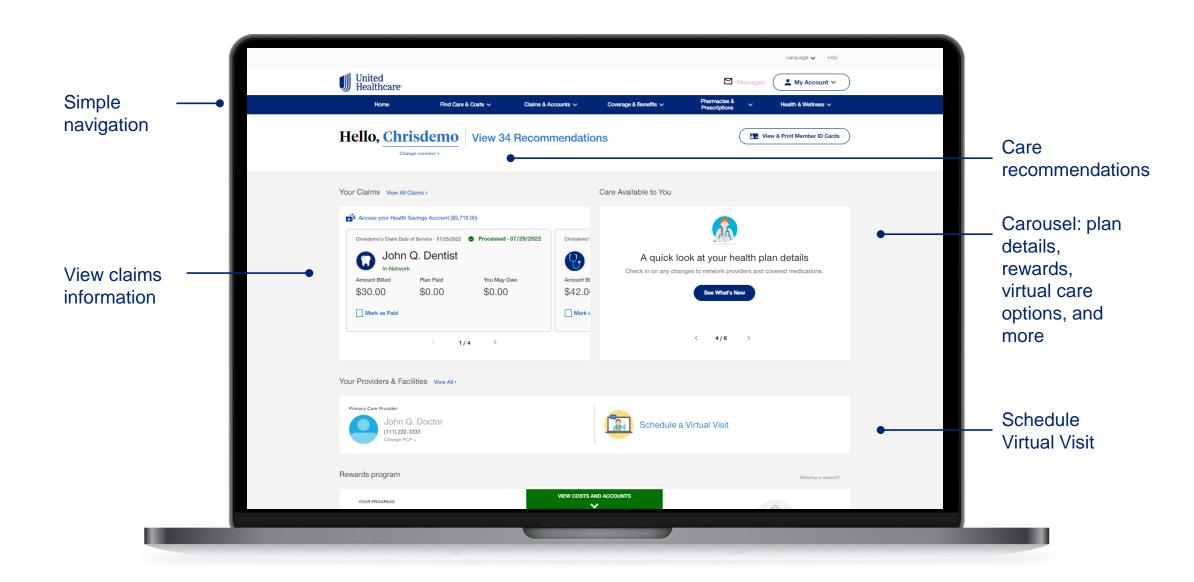


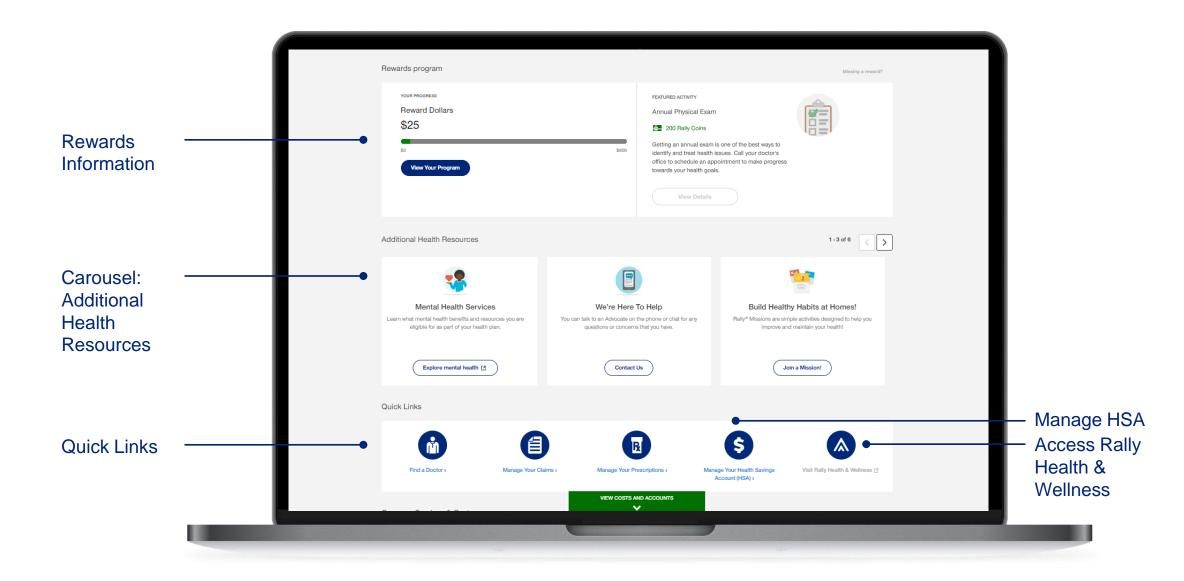


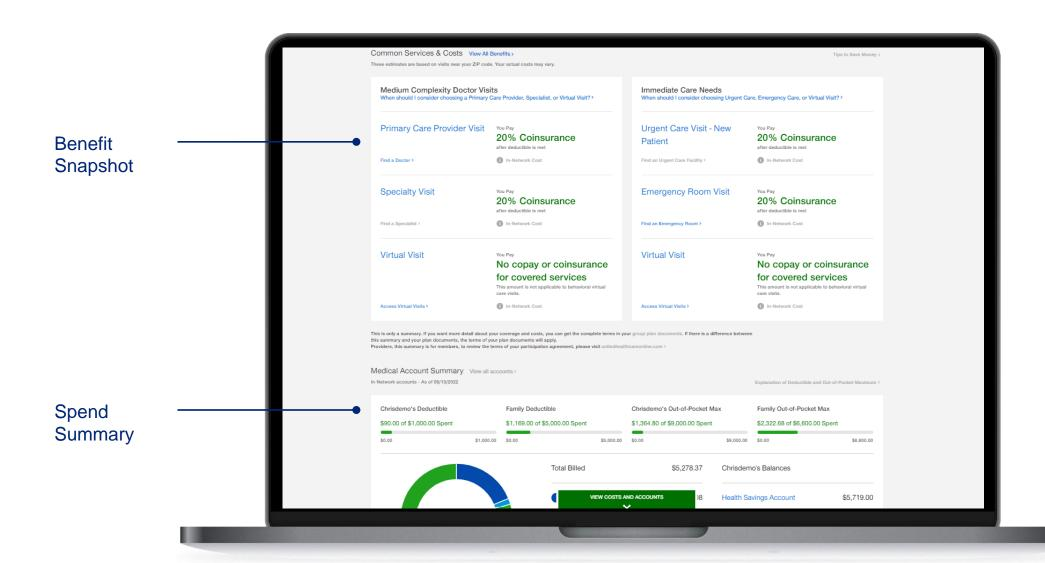
### myuhc.com

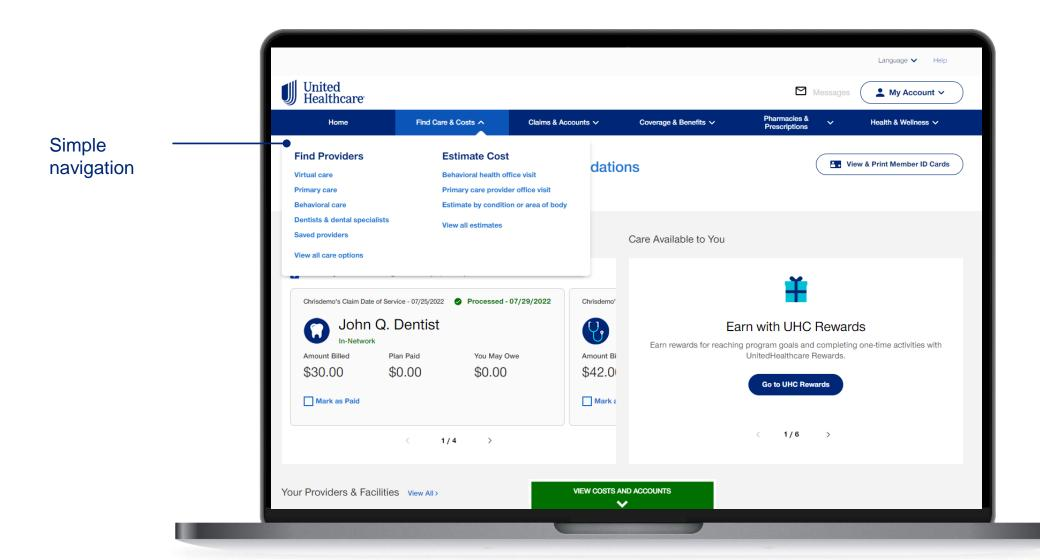






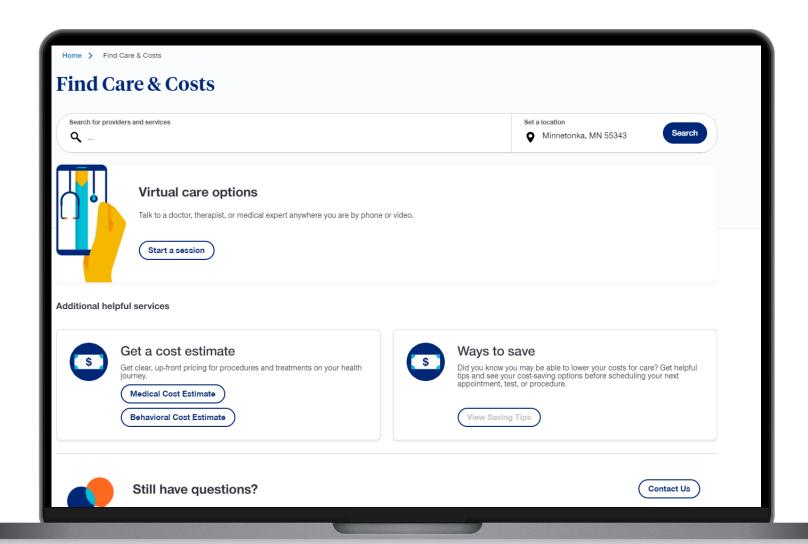




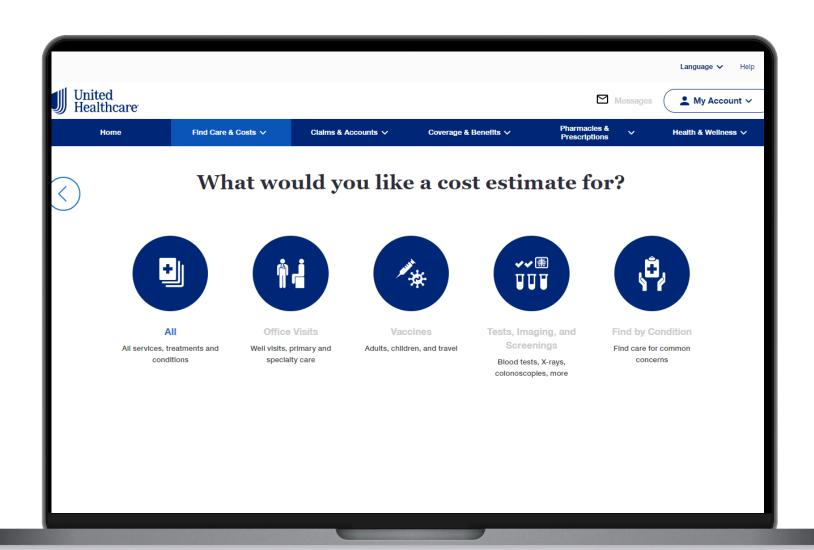


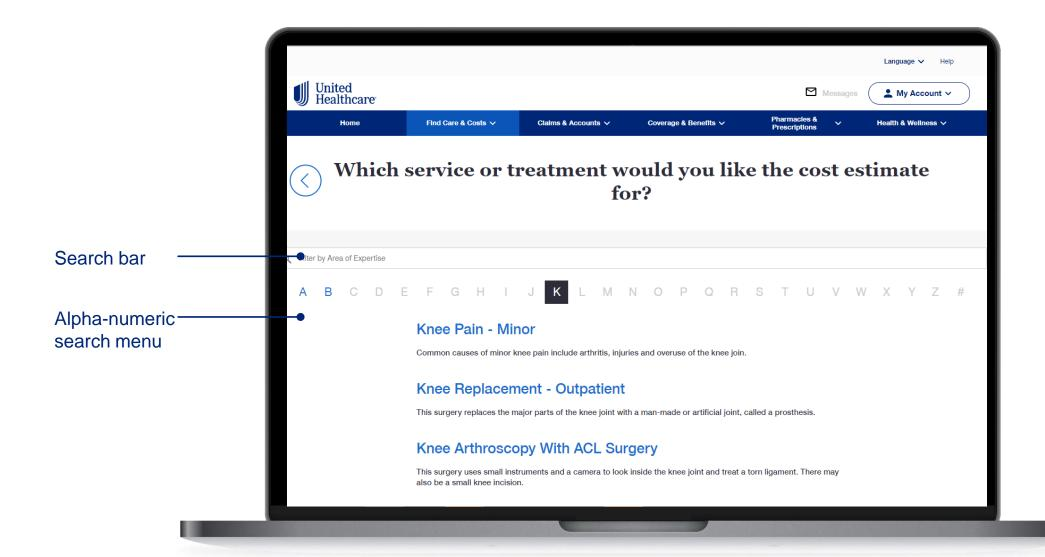
#### New landing page experience

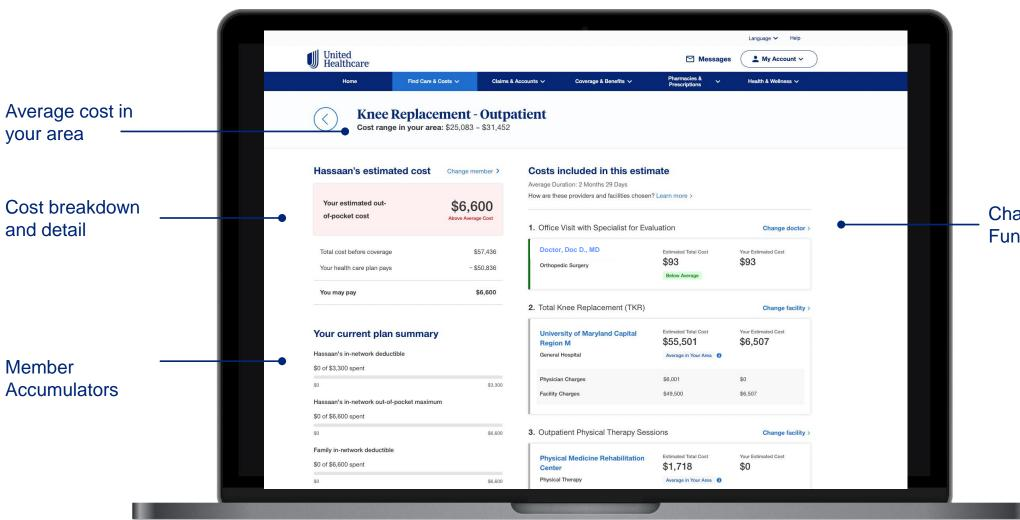
- Search bar
- Search history
- Content cards
- Quick links
- Elevated customer service



- All
- Office Visits
- Vaccines
- Tests, Imaging and Screenings
- Find by Condition

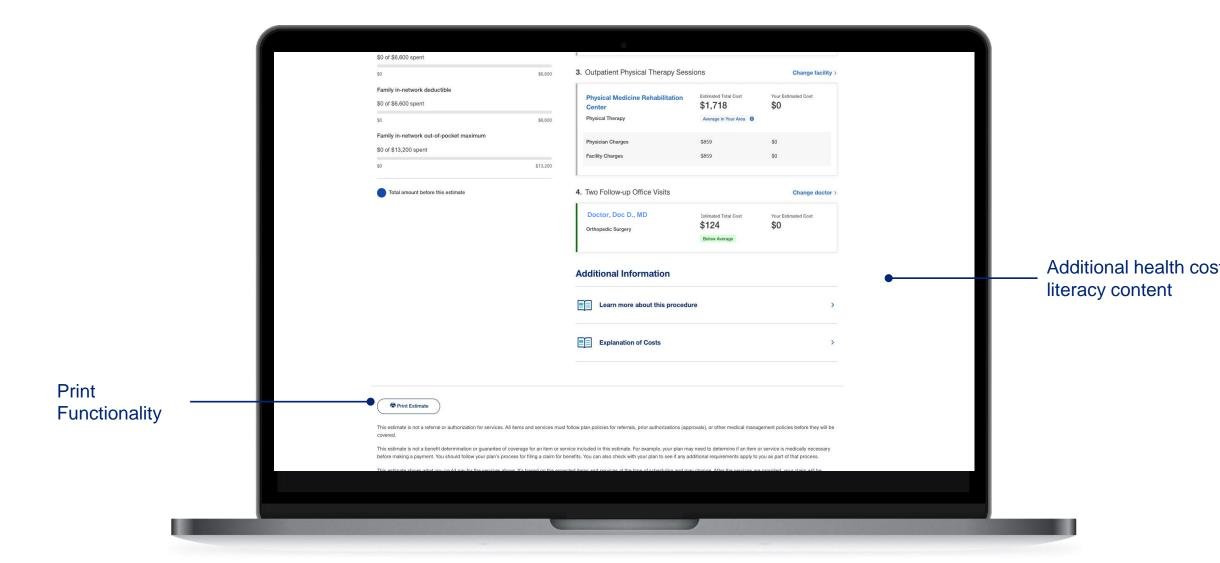


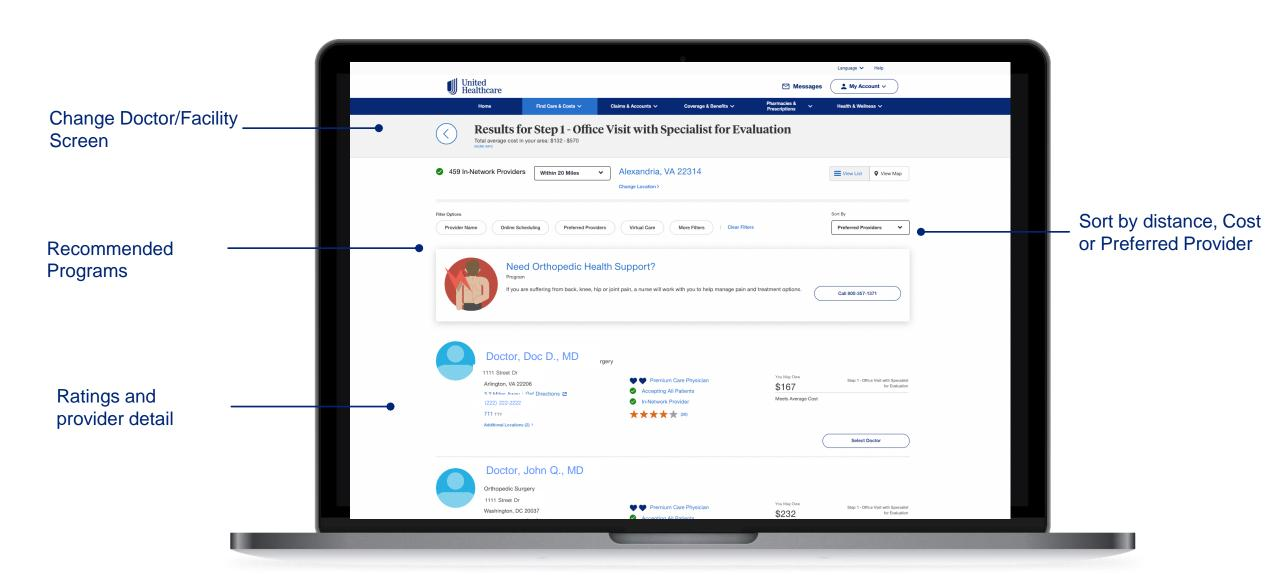




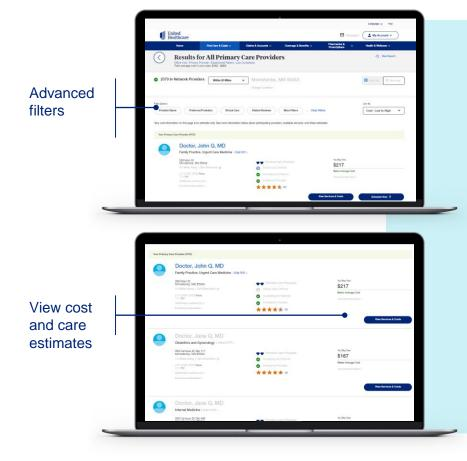
Change Doctor / facility Functionality

Hassaan's estimated cost Costs included in this estimate Change member > Average Duration: 2 Months 29 Days How are these providers and facilities chosen? Learn more > Your estimated out-\$6,600 of-pocket cost Above Average Cost Cost breakdown 1. Office Visit with Specialist for Evaluation Change doctor > and detail Total cost before coverage \$57,436 stimated Total Cost Your Estimated Cost Doctor, Doc D., MD \$93 \$93 Orthopedic Surgery - \$50,836 Your health care plan pays Below Average You may pay \$6,600 2. Total Knee Replacement (TKR) Change facility > Estimated Total Cost Your Estimated Cost Your current plan summary **University of Maryland Capital** \$55,501 \$6,507 Region M Hassaan's in-network deductible General Hospital Average in Your Area \$0 of \$3,300 spent Physician Charges \$6,001 Facility Charges \$49.500 \$6.507 Hassaan's in-network out-of-pocket maximum \$0 of \$6,600 spent 3. Outpatient Physical Therapy Sessions Change facility > Family in-network deductible Physical Medicine Rehabilitation Estimated Total Cost Your Estimated Cost \$0 of \$6,600 spent \$1,718 \$0 Physical Therapy Average in Your Area \$6,600 Family in-network out-of-pocket maximum Physician Charges \$859 \$0 of \$13,200 spent \$13,200 Total amount before this estimate 4. Two Follow-up Office Visits Change doctor > Doctor, Doc D., MD stimated Total Cost Your Estimated Cost \$124 \$0 Orthopedic Surgery Below Average





## Providing integrated tools to help employees find and price care at the same time



With just a few steps on myuhc.com®, employees can:



**Find** a quality doctor, clinic, hospital or lab that helps meet their needs.



**Review** cost and care options before making an appointment to help control spending.



**Use** multiple search options to filter results by location, gender, language, specialty, services offered and more.



**Access** personalized cost and provider information specific to their benefit plan.



**See** provider ratings created by patients.



**View** personalized site of care recommendations.



#### **Member price transparency tool** — highlights

Insurers and plans must provide members with real-time benefit cost estimator tools that allow members and consumers to understand and compare their personalized out-of-pocket costs for covered network and out-of-network services.

- 1/1/2023 tools must list 500 items, services and prescriptions drugs identified in the final rule.
- 1/1/2024 tools must provide costs for all covered medical items, services and drugs and allow members and consumers to understand and compare their personalized out-of-pocket costs for network and out-ofnetwork services.

#### Information that must be provided to the members in the health plan

Issuers and self-funded plans are required to provide members with the following information:

- An estimate of cost share responsibility
- Accumulated amounts
- Negotiated rates
- Out-of-network allowed amount
- Content list of items and services
- Notice of prerequisites to coverage
- Disclosure notice that the tool is providing an estimate and that actual costs may vary

